

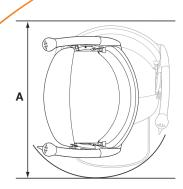
Handicare 1000 (XL + XXL)

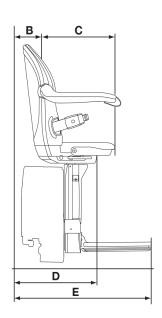
Straight Stairlifts

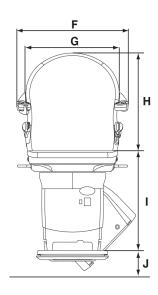
Handicare 1000 (XL + XXL)

Straight Stairlifts









Smart seat		Dimensions
А	Minimum swivel radius	26.37in
	With armrest spacers	27.36in
	With extended armrest spacers	27.95in
В	Wall to inner seat back*	2.95in
С	Seat depth	14.17in
	With extended seat	16.73in
D	Minimum folded width to footplate*	15.15in
Е	Minimum open width to edge footplate*	25.59in
F	Armrest width – external	21.65in
	With armrest spacers	23.16in
	With extended armrest spacers	25in
G	Armrest width – internal	18.30in
	With armrest spacers	20.47in
	With extended armrest spacers	22.24in
Н	Seat back height	17.91in
I	Footplate to seat height Standard seat option	18.30-21.25in
	Perch seat option**	26.57-34.44in
J	Minimum footplate height	2.75in
Minimum track intrusion into staircase		4.52in
Weight limit (XL)***		350lbs
Weight limit extra heavy duty version (XXL)***		440lbs
Speed		0.07m/sec
Staircase angle		27 - 56°

- +45 mm for extra heavy duty (XXL) 2-way swivel with extended armrest spacers
- ** Not available for extra heavy duty (XXL)
- *** Not available with hinged rail

Some of the above dimensions depend on the characteristics of the staircase in the home. Please consult the sales manual for further information about these dimensions and features of this seat. All information is provided in good faith but does not constitute a guarantee. Handicare reserves the right to alter designs and specifications without prior notice.

HANDICARE 10888 Metro Court St. Louis, MO 63043 866.891.6502 handicareusa.com